





The first and only tubeless automated insulin delivery system that works with the leading sensor brands*


Omnipod® 5 automatically adjusts insulin delivery to manage blood glucose values, it may help to protect against highs and lows.¹¹² lt's the system that never sleeps.

With our SmartAdjust™ technology, every 5 minutes the system automatically increases, decreases, or pauses insulin delivery based on readings from your sensor.[†]

No tubes. No multiple daily injections. Zero finger pricks.‡

All to help simplify every day with diabetes.

- * Compatible with the Dexcom G6 sensor and FreeStyle Libre 2 Plus sensor.
- 1. Study in 240 people with T1D aged 6 70 years involving 2 weeks standard diabetes therapy followed by 3 months Omnipod 5 use in Automated Mode. Average time in Target Glucose range (from sensor) for standard therapy vs Omnipod 5 in adults/adolescents = 64.7% vs. 73.9% and children = 52.5% vs. 68.0%. Brown et al. Diabetes Care (2021).
- 2. Study in 80 people with T1D aged 2 5.9 yrs involving 2 weeks standard diabetes therapy followed by 3 months Omnipod 5 use in Automated Mode. Average time in Target Glucose range (from sensor) for standard therapy vs Omnipod 5 = 57.2% vs. 68.1%. SherrJL, et al. Diabetes Care (2022)
- † Requires Dexcom G6 or FreeStyle Libre 2 Plus sensor.
- Finger pricks required for diabetes treatment decisions if symptoms or expectations do not match sensor readings.



3 simple parts

TO THE OMNIPOD 5 AUTOMATED INSULIN DELIVERY SYSTEM



Screen image is an example, for illustrative purposes only.

Pod, Dexcom G6 and FreeStyle Libre 2 Plus shown without necessary adhesive. Dexcom G6 and FreeStyle Libre 2 Plus sold separately and require a separate prescription.



Omnipod 5 Controller

Take control of the system with the Omnipod 5 Controller. Monitor and control the Pod's operations using Bluetooth® wireless technology.



Pod

Tubeless, wearable, and waterproof,* the Pod, with built-in SmartAdjust™ technology, sits right on your body and automatically adjusts insulin delivery for up to 3 days or 72 hours.



Dexcom G6



FreeStyle Libre 2 Plus

Sensor

Continuously sends glucose values to the Pod, so you can get real-time data† without the finger pricks. The Dexcom G6 and FreeStyle Libre 2 Plus sensors are sold separately and require a separate prescription.§

^{*}The Pod has an IP28 rating for up to 7.6 metres (25 feet) for 60 minutes. The Omnipod 5 Controller is not waterproof. The Dexcom G6 sensor and transmitter are water-resistant and may be submerged under 2.4 metres (8 feet) of water for up to 24 hours without failure when properly installed. The FreeStyle Libre 2 Plus sensor is water resistant in up to 1 metre (3 feet) of water. Do not immerse longer than 30 minutes.

[†] Shah VN, et al. Diabetes Technol and Ther. 2018;20(6).

^{*}Finger pricks required for diabetes treatment decisions if symptoms or expectations do not match readings.

[§] The Dexcom G6 sensor must be used with the Dexcom G6 App. The Dexcom G6 receiver is not compatible with Omnipod 5. FreeStyle Libre 2 Plus sensor cannot be used with the LibreLink App, LibreView App and LibreLinkUp App, and it must be started with the Omnipod 5 App only.

Pod, Dexcom G6 and FreeStyle Libre 2 Plus shown without necessary adhesive.



The wearable, wireless Pod makes it all so simple

Easily forgotten, but never left behind—the Pod has made Omnipod a concealable alternative to traditional pumps for years. And Omnipod 5 is no different, with each Pod providing up to 3 days, or 72 hours, of continuous, automated insulin delivery.*



Automatic

The Pod has built-in SmartAdjust™ technology—a predictive insulin control algorithm—to automatically increase, decrease, or pause insulin delivery.



Tubeless

Walk freely through every open door, leaving doorknobs in the dust.



Waterproof[†]

Wear the Pod in the shower, the sea, the pool, or running in the rain.



No multiple daily injections

With automatic insertion, never see or handle the insertion needle when using the Pod. It uses a small, built-in tube (cannula) for insulin delivery.

^{*}Bolus for meals and corrections are still needed.

[†]The Pod has a waterproof IP28 rating for up to 7.6 metres (25 feet) for up to 60 minutes. The Omnipod® 5 Controller is not waterproof.

Loop of control

Omnipod 5 and the sensor are in constant communication. This communication enables automated insulin delivery, helping to protect against highs and lows^{1,2} without manually controlling your insulin around the clock.

You will still need to bolus for meals. With Omnipod 5, this is done with the Omnipod 5 Controller.

Every 5 minutes:

- The Pod receives glucose levels from the sensor
- The Pod then increases, decreases, or pauses insulin delivery using SmartAdjust™ technology, a predictive insulin control algorithm





Get on Omnipod 5. Start now by visiting omnipod.com



^{1.} Study in 240 people with T1D aged 6 - 70 years involving 2 weeks standard diabetes therapy followed by 3 months Omnipod 5 use in Automated Mode. Average time in Target Glucose range (from sensor) for standard therapy vs Omnipod 5 in adults/adolescents = 64.7% vs. 73.9% and children = 52.5% vs. 68.0%. Brown et al. Diabetes Care (2021).

^{2.} Study in 80 people with T1D aged 2 - 5.9 yrs involving 2 weeks standard diabetes therapy followed by 3 months Omnipod 5 use in Automated Mode. Average time in Target Glucose range (from sensor) for standard therapy vs Omnipod 5 = 57.2% vs. 68.1%. SherrJL, et al. Diabetes Care (2022).

SmartAdjust[™] technology:

ALWAYS ADJUSTING,
SO YOU DON'T HAVE TO

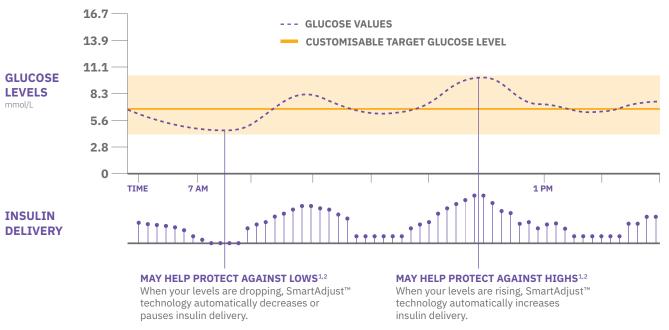


SmartAdjust™ technology
is the brains behind the Omnipod 5
Automated Insulin Delivery System.
The system automatically increases,
decreases, or pauses insulin
delivery to your personal needs
every five minutes, which may help
to protect against highs and lows.¹,²
You will still need to bolus for meals.

the Controller.

With Omnipod 5, this is done with

How Omnipod 5 works



For illustrative purposes only.

The Pod has a waterproof IP28 rating for up to 7.6 metres (25 feet) for up to 60 minutes. The Omnipod® 5 Controller is not waterproof. The Dexcom G6 sensor and transmitter are water-resistant and may be submerged under 2.4 metres (8 feet) of water for up to 24 hours without failure when properly installed. The FreeStyle Libre 2 Plus sensor is water resistant in up to 1 metre (3 feet) of water. Do not immerse longer than 30 minutes.

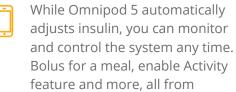
^{1.} Study in 240 people with T1D aged 6 - 70 years involving 2 weeks standard diabetes therapy followed by 3 months Omnipod 5 use in Automated Mode. Average time in Target Glucose range (from sensor) for standard therapy vs Omnipod 5 in adults/adolescents = 64.7% vs. 73.9% and children = 52.5% vs. 68.0%. Brown et al. Diabetes Care (2021).

^{2.} Study in 80 people with T1D aged 2 - 5.9 yrs involving 2 weeks standard diabetes therapy followed by 3 months Omnipod 5 use in Automated Mode. Average time in Target Glucose range (from sensor) for standard therapy vs Omnipod 5 = 57.2% vs. 68.1%. SherrJL, et al. Diabetes Care (2022).



Take control

WITH THE OMNIPOD 5 CONTROLLER



the Controller.

Get set for activity & mealtime with a few taps



Activity feature

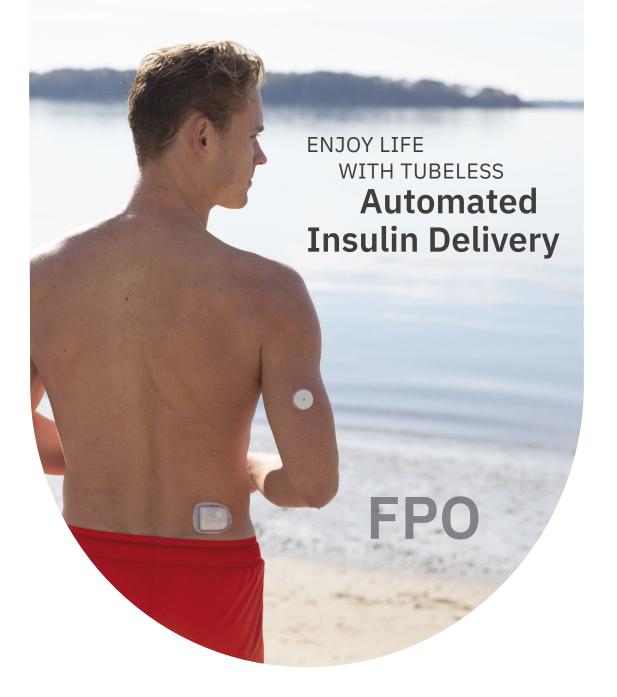
Enable the Activity feature* to reduce insulin delivery when glucose typically goes low, like when exercising.



SmartBolus Calculator

The only built-in bolus calculator that automatically incorporates your sensor value and trend, so you don't have to.





The first of its kind


Omnipod® 5 is the first wearable, tubeless, waterproof,* hybrid closed loop system integrated with Dexcom G6 and FreeStyle Libre 2 Plus. Until now, choosing the freedom of automated insulin delivery (AID) also meant going for a traditional, tubed insulin pump. Choosing multiple daily injections (MDI) or pens may have meant less freedom and more hassles.

With Omnipod 5, you can now get all the benefits of AID with a tubeless pump!

The Omnipod 5 advantage

	Omnipod 5
Automated insulin delivery	~
No daily injections	~
Tubeless & waterproof	~
Wearable	~
Integrated with the leading sensor brands	~

*The Pod has a waterproof IP28 rating for up to 7.6 metres (25 feet) for up to 60 minutes. The Omnipod® 5 Controller is not waterproof. The Dexcom G6 sensor and transmitter are water-resistant and may be submerged under 2.4 metres (8 feet) of water for up to 24 hours without failure when properly installed. The FreeStyle Libre 2 Plus sensor is water resistant in up to 1 metre (3 feet) of water. Do not immerse longer than 30 minutes.



to the fullest

Pod life: 3 easy steps, every 3 days



1. FILL IT UP

The Pod contains a 200 unit insulin reservoir. Once filled, it automatically primes itself and performs a series of safety checks.



2. PLACE IT ON

Place your Pod almost anywhere you would give yourself an insulin injection. The cannula (a small tube) inserts automatically.



3. TAP IT OUT

Use your Controller to control your insulin delivery with a few taps of a touchscreen.



1 Pod Replaces UP TO 14 INJECTIONS

*ŦŦŦŦŦŦŦŦŦŦŦŦŦŦŦŦŦŦ*Ŧ

14 injections/3 days based on individuals on MDI taking \geq 3 bolus and 1-2 basal injections/day multiplied by 3 days! Pod shown without the necessary adhesive.
†Chiang et al. Diabetes Care. 2014:37:2034-2054

CHECK OUT THE

Apps



Try the Simulator App to get the experience of using the Omnipod 5 Controller from your smartphone













Glooko®

Review your diabetes patterns with the Glooko® Mobile App to understand your glucose trends†, and share it all with your care team. You will need to link your Omnipod 5 System data with Glooko® account.

- Sync all your diabetes devices to see all of your data in one place
- Share your data directly with your health care providers
- See and identify trends and patterns



FPO



[†] Must be connected to WiFi or cellular data, and Omnipod 5 users must have WiFi or cellular data access to receive updates in Glooko.

FREEDOM TO CHOOSE,

Flexibility to change

New to pump therapy? Or deciding which pump to go onto next? At Insulet, we believe in freedom from tubes and freedom of choice.

We believe those who have been deemed eligible for pump therapy should have the freedom to choose and flexibility to change insulin delivery devices, with no "lock-in" periods.

That's why we strive to take steps to facilitate flexibility and reduce 'lock-in' periods on Insulet's Pod Therapy technology.

The actual steps we take may vary by location, so our Omnipod® Specialist Team are here to provide an overview of how we do this*

Speak to your healthcare professional about what insulin therapy options may be the most suitable, based on clinical and lifestyle needs.



30

Omnipod 5 has made planning my day so much easier, I can do things a lot more spontaneously now.

MATTIEOmnipod 5 user





C C

It has allowed me to get a good night's rest. That's the first time I can say that in a long time.

ALVIN *Omnipod 5 user*

ฎฎ



0303

I feel like it's part of me and wants me to be the best I can be.

MORGAN Omnipod 5 user

121



We're here to support you

Whether you're looking to make the switch to the Omnipod 5 Automated Insulin Delivery System or just looking for more information, the next step is simple:

- Visit omnipod.com/en-gb/get-started to check for more information
- Contact our Omnipod Specialist Team who can help answer your questions on 0800 011 6132, option 4

We'll do our part to make your life easier.



Pod shown without the necessary adhesive.

Indications for use

The Omnipod® 5 Automated Insulin Delivery System is indicated for use by individuals with type 1 diabetes (T1D) mellitus in persons 2 years of age and older. The Omnipod 5 System is intended for single patient, home use and requires a prescription and/or ongoing supervision of a qualified healthcare provider.

The Omnipod 5 Insulin Pump (Pod) is intended for the subcutaneous delivery of insulin, at set and variable rates, for the management of diabetes mellitus in persons requiring insulin. The Omnipod 5 Pod is able to reliably and securely communicate with compatible, digitally connected devices, including automated insulin dosing software, to receive, execute, and confirm commands from these devices.

SmartAdjust™ technology is intended for use with compatible integrated continuous glucose monitors (iCGMs) and The Omnipod 5 Pod to automatically increase, decrease, and pause delivery of insulin based on current and predicted glucose values.

The Omnipod 5 SmartBolus Calculator is intended to calculate a suggested bolus dose based on user-entered carbohydrates, most recent sensor glucose value (or blood glucose reading if using finger prick), rate of change of the sensor glucose (if applicable), insulin on board (IOB), and programmable correction factor, insulin to carbohydrate ratio, and target glucose value.

The Omnipod 5 System is NOT recommended for people who:

- are unable to monitor glucose as recommended by their healthcare provider
- are unable to maintain contact with their healthcare provider
- are unable to use the Omnipod 5 System according to instructions
- are taking hydroxyurea as it could lead to falsely elevated sensor values and result in over-delivery of insulin that can lead to severe hypoglycemia
- do NOT have adequate hearing and/or vision to allow recognition of all functions of the Omnipod 5 System, including alerts, alarms, and reminders

Device components including the Pod, sensor transmitter, and sensor must be removed before Magnetic Resonance Imaging (MRI), Computed Tomography (CT) scan, or diathermy treatment. In addition, the Controller and smartphone should be placed outside of the procedure room. Exposure to MRI, CT, or diathermy treatment can damage the components.

Warning: SmartAdjust[™] technology should NOT be used by anyone under the age of 2 years old. SmartAdjust[™] technology should also NOT be used in people who require less than 5 units of insulin per day as the safety of the technology has not been evaluated in this population.

Compatible insulins

The Omnipod 5 System is compatible with the following U-100 insulins: NovoLog®/NovoRapid®, Humalog®/Liprolog®, Trurapi®/Insulin aspart Sanofi®, Kirsty®, and Admelog®/Insulin lispro Sanofi®



For more information check omnipod.com/omnipod5resources

Customer Care: 0800 011 6132

*Requires Dexcom G6 sensor or FreeStyle Libre 2 Plus sensor.

©2024 Insulet Corporation. Insulet, Omnipod, the Omnipod logo, and SmartAdjust[™] are trademarks or registered trademarks of Insulet Corporation. All rights reserved. Glooko is a trademark of Glooko, Inc. and used with permission. Dexcom and Dexcom G6 are registered trademarks of Dexcom, Inc. and used with permission. The sensor housing, FreeStyle, Libre, and related brand marks are marks of Abbott and used with permission in the United States various jurisdictions. The Bluetooth® word mark and logos are registered trademarks owned by the Bluetooth SIG, Inc. and any use of such marks by Insulet Corporation is under license. All other trademarks are the property of their respective owners. The use of third party trademarks does not constitute an endorsement or imply a relationship or other affiliation. Insulet International Ltd, 5th Floor, 1 King Street, Hammersmith, London W6 9HR, United Kingdom. INS-OHS-11-2023-00107 V1.0